a sub-fund of BL Fund Selection SICAV



Fund Fact Sheet 28/02/2023

Fund Information

ISIN Code LU0135980968 Net assets (Mio Eur) 87,6 Launch date 03/10/2001 Reference currency **EUR** 1,25% Management fee Performance fee Nο SICAV Legal structure Domicile Luxembourg European passport Yes Countries of registration AT, BE, DE ES, FR, LU, NL, SE, SG

Fund Managers



Maxime Hoss has managed the fund since 2018. He joined BLI in 2013



Fanny Nosetti, has managed the fund since 2004. She joined BLI in 2000 and now CEO since July 2022.

Management Company

BLI - Banque de Luxembourg Investments S.A. 16, boulevard Royal L-2449 Luxembourg Tel: (+352) 26 26 99 - 1

Dealing & Administrator Details

European Fund Administration Tel: (+352) 48 48 80 582 Fax: (+352) 48 65 61 8002 Dealing frequency: daily* Cut-Off time: 12h

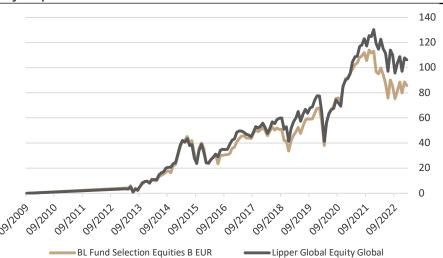
NAV publication : www.fundinfo.com

Investment policy

This fund has a minimum net equity exposure of 75% and invests in UCITS and other UCIs with no geographical, sector or currency restriction.

The remaining assets may be invested in bond funds, cash or any other type of transferable security that is listed or traded on regulated markets. The emphasis is on international diversification of investments and flexibility in terms of themes and sectors that may potentially be present within the fund.

10-year performance



Performance	2023 (1)	2022	2021	2020	2019
BLFS Equities B EUR C	3,4	-15,6	11,4	14,1	25,4
Lipper average**	4,7	-14,4	21,2	7,1	25,5
(1) Year to date					

Performance	1 mth	3 mths	6 mths	1 yr	3 yrs	5 yrs	10 yrs
BLFS Equities B EUR C	-1,5	-1,4	0,2	-4,8	18,0	24,1	85,7
Lipper average**	-0,7	-1,2	-1,9	-3,9	25,1	35,5	106,2

Annualised performance	1 yr	3 yrs	5 yrs	10 yrs
BLFS Equities B EUR C	-4,8	5,7	4,4	6,4
Lipper average**	-3,9	7,8	6,3	7,5

Annualised volatility	1 yr	3 yrs	5 yrs	10 yrs
BLFS Equities B EUR C	12,3	14,0	12,2	11,0

^{*} Luxembourg banking business day

^{**}Lipper Global Mixed Asset EUR Agg - Global

a sub-fund of BL Fund Selection SICAV

B L BANQUE DE LUXEMBOURG INVESTMENTS

Management Report

MARKET REVIEW

28/02/2023

After a strong rally in January, equity markets consolidated their gains in February. The global economy's resilience boosted share prices, fuelling hopes that a slowdown in activity will result in a soft landing rather than a recession. Emerging markets were alone in giving up much of the gains they had made in January after the reopening of the Chinese economy. The MSCI All Country World Index Net Total Return index expressed in euros, ended the month slightly lower, dropping 0.5%. By region, the Stoxx 600 in Europe rose 1.7% (in EUR) and the Topix in Japan 0.9% (in JPY), while the S&P 500 in the US fell 2.6% (in USD) and the MSCI Emerging Markets Index was down 6.5% (in USD). There were only moderate divergences between sectors, with technology, industrials and financials posting the best performance while utilities, real estate and materials advanced the least.

PORTFOLIO REVIEW

In this environment, the fund was down 1.5% compared to an average fall of 0.7% for its peer funds. The fund's weaker relative performance in February was entirely due to the poor performance of its gold-mining funds in a difficult month for precious metals. The concomitant rise in interest rates and the dollar weighed on precious metals with a 5.3% fall in the price of gold and a whopping 11.9% decline in the price of silver over the month. The Bakersteel Global Precious Metals and Jupiter Gold & Silver funds, which together account for almost 9% of the portfolio, recorded corrections of 15.2% and 10.4% respectively.

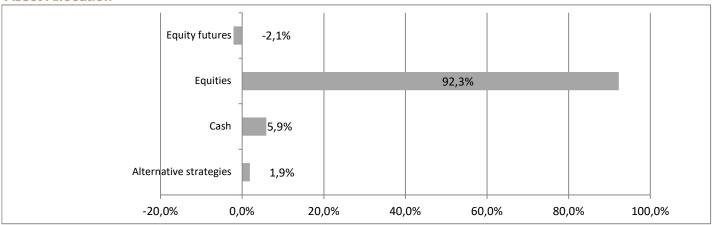
Apart from these significant sector movements, differences in performance were relatively contained, with European and emerging market fund managers doing slightly better than their respective indices while Japanese and US equity funds underperformed.

a sub-fund of BL Fund Selection SICAV

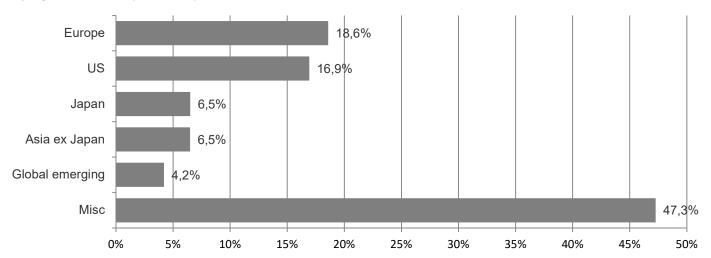


Current Portfolio 28/02/2023

Asset Allocation



Equity breakdown (base 100)



Top holdings

Lindsell Train Global Equity	8,9%
#REF!	8,8%
Threadneedle Global Focus	7,6%
Schroder Asian Total Return	7,2%
Memnon European	6,0%

Performance attribution

Underlying funds	
Best underlying funds	Feb-23
Memnon European #REF! Schroder European Special Situations	3,2% 2,8% 2,5%
Worst underlying funds	Feb-23

Bakersteel Global Precious Metals -15,2%
Jupiter Global Gold & Silver -10,4%
CC Japan Alpha -7,6%
All performances are denominated in EUR

a sub-fund of BL Fund Selection SICAV



Disclaimer 28/02/2023

This document is a marketing communication and is solely aimed at institutional and professional investors. It refers directly or indirectly to one or more financial products (the "Financial Product"). The economic and financial information contained in this publication is provided for information purposes only on the basis of information known at the date of publication. This information does not constitute investment advice, an investment recommendation or a solicitation to invest and should not be understood as legal or tax advice. No warranty is given as to the accuracy, reliability, timeliness or completeness of this information.

BLI - Banque de Luxembourg Investments ("BLI") draws the attention of any recipient of this document on the need to use with the utmost caution all information relating to a Financial Product, in particular that relating to the performance of such Financial Product:

- Where applicable, any scenarios relating to future performance in this document are an estimate of such future performance based on evidence from the past on how the value of this Financial Product varies and/or current market conditions. They are not an exact indicator and what you will get will vary depending on how the market perfoms and how long you keep the Financial Product.
- Conversely, the past performance of the Financial Product does not predict its future returns.

BLI does not assume any responsibility for the future performance of these Financial Products and will not be liable for this information or for any decision that an investor may make based on this information. Interested persons should ensure that they understand all the risks inherent in their investment decisions and should refrain from investing until they have carefully assessed, in collaboration with their own advisors, the suitability of their investments to their specific financial situation, in particular with regard to legal, tax and accounting aspects.

They must, moreover, take into account all the characteristics and objectives of the Financial Product, in particular where it refers to sustainability aspects in accordance with Regulation (EU) 2019/2088 of the European Parliament and of the Council of 27 November 2019 on sustainability reporting in the financial services sector.

Subscriptions are only permitted on the basis of the current prospectus, the latest annual or semi-annual report and the Key Investor Information Document (KIID) (the "Documents"). The Documents are available free of charge from BLI at any time. All of the Documents, including the sustainability information, are available on BLI's website at www.bli.lu.

Any reproduction of this document is subject to the prior written consent of BLI.

Specific Information concerning MSCI Data:

All MSCI data is provided "as is". Neither MSCI nor any other party involved in or related to compiling, computing or creating the MSCI data makes any express or implied warranties or representations with respect to such data (or the result to be obtained by the use thereof) and all such parties hereby expressly disclaim all warranties of originality, accuracy, completeness, merchantability or fitness for a particular purpose with respect to any such data. Without limiting any of the foregoing, in no event shall MSCI, any of its affiliates or any third party involved in or related to compiling, computing or creating the data have any liability for any direct, indirect, special punitive, consequential or any other damages (including lost profits) even if notified of the possibility of such damages. No further distribution or dissemination of the MSCI data is permitted without MSCI's express written consent.

Specific Information concerning GICS Data:

The Global Industry Classification Standard ("GICS") was developed by and is the exclusive property and a service mark of MSCI Inc. ("MSCI") and Standard and Poor's, a division of The McGraw-Hill Companies, Inc. ("S&P") and is licensed to use by Banque de Luxembourg S.A.. Neither MSCI, S&P nor any third party involved in making or compiling the GICS or any GICS classifications makes any express or implied warranties or representations with respect to such standard or classification (or the results to be obtained by the use thereof), and all such parties hereby expressly disclaim all warranties of originality, accuracy, completeness, merchantability and fitness for a particular purpose with respect to any of such standard or classification. Without limiting any of the foregoing, in no event shall MSCI, S&P, any of their affiliates or any third party involved in making or compiling the GICS or any GICS classification have any liability for any direct, indirect, special, punitive, consequential or any other damages (including lost profits) even if noticed of the possibility of such damages.